Product or Brand? How Interrelationship between Customer Satisfaction and Customer Loyalty Work

Sandra Martisiute

 $\textit{Kaunas Faculty of Humanities, Vilnius University, smartisiute} \\ @\textit{gmail.com}$

Gabriele Vilutyte

Kaunas Faculty of Humanities, Vilnius University, gabriele.vilutyte@gmail.com

Dainora Grundey

Kaunas Faculty of Humanities, Vilnius University, dainoragrundey@yahoo.co.uk

Abstract:

The purpose of the article is based on the assumption that there is a theoretical link between brand satisfaction and consumer loyalty. The article includes brand satisfaction and loyalty research links in the theoretical studies. Based on the analysis of scientific literature, stated that the brand is a key factor, it generates customer satisfaction. The paper analyzes and summarizes Sivadas and Baker-Prewitt (2000), Vasquez - Parraga and Alonso (2000), Zamora et al (2004), Bravo et al (2005) and Rowley (2005), Torres-Moraga et al (2008) and other scientists' research results, demonstrating satisfaction of brand impact on consumer loyalty. According to the summary methodological elements, a theoretical model is created on consumer satisfaction and loyalty link based on brand aspects.

Keywords: consumer satisfaction, consumer loyalty, preferences, product, brand, Lithuania.

JEL classification: M31, P2.

1. Introduction

Fitzell (1998), Reynolds and Beatty (1999) Sivadas and Baker-Prewitt (2000), Bravo et al (2005), Vasquez-Parraga and Alonso (2000) Zamora et al (2004), Torres-Moraga et al (2008) theoretical and empirical studies have shown that consumer satisfaction is one of the loyalty enhancing factors. The company's market success depends on being able to attract, satisfy and retain customers. This requires an understanding of what factors affect consumers' satisfaction with a product or service and what determines their decision to purchase a product or use a service and their loyalty to the company. It should be noted that Torres-Moraga et al (2008) and other scientists believe the brand has an impact on customer satisfaction. Essentially, it can be stated that the impact on customer satisfaction of brand factor in setting loyalty is becoming an important marketing aspect of the investigation. Identifying a problematic situation provides the opportunity to formulate a scientific problem question: what impact does brand satisfaction have on customer loyalty?

A loyal consumer of the firm is extremely important for several reasons. First of all, it is often cheaper to maintain a loyal consumer than to find a new one. Secondly, it is easier to maintain a loyal consumer. In addition, a loyal customer's feedback is often positive; it means positive "mouth-to-mouth" communication.

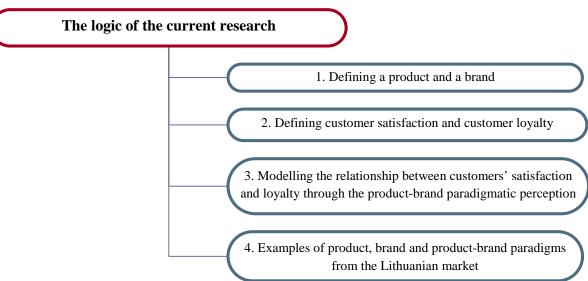
Loyalty benefits are constantly growing and growing. Consumers' brand loyalty influence marketing actions. Consumers' satisfaction is also important.

The article deals with the concepts: product, brand and consumer loyalty, satisfaction. The *object of the research* is consumers' satisfaction and loyalty to product or brand. The *research goal of this article* is to research the correlation between a product and a brand, when building customer satisfaction and consumer loyalty. Methods of the

research: the following *methods* are employed: methods of scientific literature analysis and generalisation; comparable and systematic analysis and modelling.

The logical outline of the current study is presented in **Figure 1**.

Figure 1: The Logic of the Current Research



2. Concepts of Product and Brand: Definitions

Product (*Table 1*) and brand are not synonymous. The importance of brands is growing rapidly. Previous research into customer satisfaction and loyalty has exclusively focused on brands.

Table 1. Defining a Product

Source	Year	Definition	
Kotler et al	2003	Product is everything that can be offered in market, which attracts	
		attention and satisfies needs. Products are not only material products.	
Vijeikis and	2003	Products or services have tangible and intangible attributes, which define	
Vijeikien		them in their market	
Kim and	2006	Different types of products or services which have the same function	
Maulborgne		usually are substitutes.	
InvestorWords	2010	The end result of the manufacturing process, to be offered to the	
		marketplace to satisfy a need or want.	
BusinessDictionary	2010	Good, idea, method, information, object, service, etc., that is the end	
		result of a process and serves as a need or want satisfier. It is usually a	
		bundle of tangible and intangible attributes (benefits, features, functions,	
		uses) that a seller offers to a buyer for purchase.	

Source: Compiled by the authors.

Authors describe products similarly. They stress that a product is everything that can be offered in the market. Also, different products which have the same function usually are substitutes (Kim and Maulborgne 2003). The main thing – products satisfy customers' needs and wants. On customers' needs and customization of processes of globalization, evolving products that are very similar in features. Then the brand for consumers is becoming one of the most important steps to identify, but for the company it is to stand out from the crowd. Authors' concepts of the brand are illustrated in *Table 2*.

Table 2. Defining a Brand

Author(s)	Year	Definition		
Kapferer	1997	First, brands are <i>intangible assets</i> , posted eventually in the balance sheet as one of several types of intangible asset (a category that also includes patents, databases and the like). Second, brands are <i>conditional assets</i> .		
Keller	1998	A brand is a set of mental associations, held by the consumer, which add to the perceived value of a product or service.		
Chernatony and McDonald	2003	A successful brand is an identifiable product, service, person or place, augmented in such a way that the buyer or user perceives relevant, unique, sustainable added values which match their needs most closely.		
Kotler and Pfoertsch	2006	Chief Marketing Officer Arun Sinha elaborated that a brand is more than a product – it is a shorthand that summarizes a person's feelings toward a business or a product. A brand is emotional, has a personality, and captures the hearts and minds of its customers. Great brands survive attacks from competitors and market trends because of the strong connections they forge with customers.		
Chernatony	2006	Brands are valuable to organizations and customers. Their wealth generating capabilities result from the way organizations seek to add value to customers' lives. Essentially, brands are clusters of functional and emotional values.		
BusinessDictionary	2010	Unique design, sign, symbol, words, or a combination of these, employed in creating an image that identifies a product and differentiates it from its competitors. Over time, this image becomes associated with a level of credibility, quality, and satisfaction in the consumer's mind (see positioning). Thus brands help harried consumers in crowded and complex marketplace, by standing for certain benefits and value. Legal name for a brand is trademark and, when it identifies or represents a firm, it is called a brand name.		

Source: compiled by the authors.

Each expert comes up with his or her own definition, or nuance to the definition. As indicated in *Table 2*. Kapferer (1997) distinguishes the *intangible* and *conditional* brand assets.

All brands are not so successful. Chernatony and McDonald (2003) accent that a good brand must give for the consumers' the unique values that correspond to the consumer's needs and desires. Also, Chernatony (2003) reminds that brands generate emotional values. For Kotler and Pfoertsch (2006), a brand has a personality and has a great connection with customers.

Figure 2. Ways of defining a concept of brand (selection of five authors)



Source: Created by the authors.

Various authors describe a different brand concept. Some of them stress brand architecture, and other functions. According to different authors' opinion the system of classifying concept was made. Authors' concept of the brand is illustrated in *Figure 2*.

Product and brand are two stages in the development of the benefits destined to satisfy customers' needs and preferences. It is assumed that product is an initial stage in the product offering whereas brand is a mature stage (Torres-Moraga *et al* 2008).

3. Concepts of Loyalty and Satisfaction: Definition

As *Table 3* indicates, different authors have different opinions about satisfaction and loyalty, also about connection of consumers' satisfaction and consumers' loyalty.

Table 3. Defining Satisfaction

Author	Year	Definition	
Fornell	1992	Loyal customers are not necessarily satisfied. Their satisfaction influences loyalty.	
Anderson	1993	Customers' loyalty helps to keep customers loyal. Also, it affects company's	
		profit and gives a competitive ability.	
Taylor and Baker	1994	Satisfaction and loyalty are recognized as strongly related.	
Jones and Sasser	1995	High customer loyalty guarantees security to customers' loyalty and financial results.	
Heskett et al	1997	Profit, growth, customers' loyalty, customers' satisfaction, products' and services benefits, employee facilities are directly related.	
Sivadas and Baker- Prewitt	2000	Satisfaction is found to be a necessary precursor of customer loyalty.	
Reynolds and Arnold	2000	Satisfied customers have a higher likelihood of recommending that others try the source of satisfaction.	
Giese and Cote	2000	A summary affective response of varying intensity with a time-specific point of determination and limited duration directed toward focal points of product acquisition and consumption.	

Source: Compiled by the authors.

Table 4. Defining of Loyalty

Author	Year	Definition	
Newman and	1973	Loyal customers are those a) who rebuy a brand; b) think before buying one brand;	
Werbel	1973	c) do not search any information about brand.	
Pine et al	1995	Loyalty can be measured in two ways: rebuys dynamic and recommendation.	
Hammond et al	1996	Customer's tendency to repurchase a brand revealed through behavior which can be measured and which impacts directly on brand sales.	
Schiffman	1997	Consistent preference and/ or purchase of one brand in a specific product or service category. Brand loyalty is not a simple concept. The complexity in terms of whether it should be viewed in terms of behaviour or attitude. Brand loyalty is a function of attitude that should not be measured via purchase levels to account for cognitively captured consumers, habitual purchases and no, or minimal, alternative situations.	
Oliver	1999	A deeply held commitment to re-buy or re-patronize a preferred product/service consistently in the future, thereby causing repetitive same-brand or same brand-set purchasing, despite situational influences and marketing efforts having the potential to cause switching behavior.	
Dalton	2003	Three factors that drive customer loyalty – value, trust and going the extra mile.	
Reichheld	2003	Customers' loyalty is much more than rebuys. Customers may buy because of inertia, indifference or other barriers.	

Source: Compiled by the authors.

Satisfaction is essential for consumers to become loyal (Sivadas and Baker-Prewitt 2000). For Taylor and Baker (1994) satisfaction and loyalty are recognized as strongly related. Consequently, satisfied customers are inclined to be loyal customers (Reynolds and Arnold 2000).

Hammond *et al* (1996) emphasize that sales have a great impact on costumers' *loyalty* (see *Table 4*). Loyalty comes after value, trust and the extra mile (Dalton 2003). Oliver (1999) underlines that to re-buy and re-patronize are very important for customers' loyalty.

4. Modelling the Relationship between Customer Loyalty and Satisfaction: Product-Brand Paradigmatic Perception

Satisfaction and loyalty are two stages in the customer's response to the company offerings. Satisfaction is an initial stage in the customer response to a company offering whereas loyalty is a mature stage in such a response (Torres-Moraga *et al* 2008).

As indicated in *Figure 3* there is a direct relationship from satisfaction to brand loyalty (*Figure 3a*) (Cronin *et al* 2000). There could be customer's satisfaction to product, to brand or to product-brand (*Figure 3b*).

Also, there could be another model of customers' satisfaction and loyalty, when a customer perceives service quality, than feels satisfaction and after that he is loyal to brand. First of all, customer orientates towards the product (*Figure 4*).

The customer orientation, perceived service quality, satisfaction and brand loyalty linkage is necessary to understand the full process of brand loyalty work (Andreassen 1994).

When customers perceive that the firm is customer oriented, they are more likely to be brand loyal to the firm. The effects of the customer orientation of a firm as perceived by their customers on brand loyalty are significant and complex (Youl *et al* 2009).

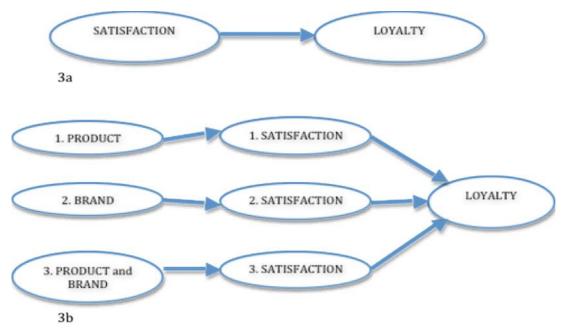


Figure 3. The relationship between satisfaction and loyalty

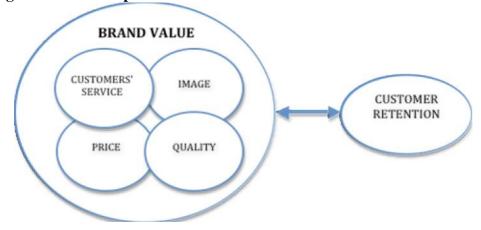
Source: Created by the authors after Torres-Moraga et al 2008.

Figure 4. The relationship between satisfaction and loyalty



Source: Created by the authors after Youl et al 2009.

Figure 5. Four components of brand value



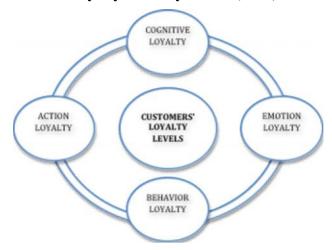
Source: Created by the authors after Trasorras, Weinstein and Abratt, 2008.

The four components of value – customers' service, quality, image and price – are each directly related to customer retention (*Figure 5*) (Trasorras *et al* 2008).

Keller (2004) excludes more components of brand value: image, awareness, truth, quality. Trust is usually related to a combination of brand and product or service (Garbarino and Johnson 1999). When companies compete in global markets and the customer becomes aware of the country of origin, there is a chance that the place where the product was made could affect product or brand image (Cateora 1996). Other authors stress association as one of the main element in brand value (Aaker 1991).

Oliver (1999) gives a loyalty model of four different levels of loyalty (*Figure 6*). Different loyalty levels come in the course of time.

Figure 6. Customers' loyalty levels by Oliver (1999)



Source: Created by the authors after Oliver (1999) Whence consumer loyalty? p. 33-44.

There are few loyalty levels. Each of them has its own factors. These different factors cause different customers' loyalty.

Cognitive loyalty is the first level of loyalty. The main factor is the information about product: price, quality, etc. (Oliver 1999). There is no loyalty to brand and loyalty is very poor. Evanschitzky and Wunderlich (2006) emphasize that cognitive loyalty depends on customers' experience. This means that there is a relation between product's benefit and price.

1. PRODUCT 2. BRAND 3. PRODUCT and BRAND BRAND VALUE AWARENESS CUSTOMERS' SERVICE IMAGE ASSOCIATION PRICE COUNTRY OF ORIGIN QUALITY BRAND TRUTH LOYALTY PERSONALITY SATISFACTION COGNITIVE EMOTION BEHAVIOR ACTION CUSTOMERS' RETENTION

Figure 7. The Hypothetical Model of the Relationship between Customers' Satisfaction and Loyalty

Source: Created by the authors.

Emotional loyalty. There dominates a positive relation to brand or product. Oliver (1999) says that when wants are met this causes satisfaction and then emotional loyalty. Loyalty is an emotion expression.

Behavior loyalty. Loyalty calls action. This loyalty level is stronger than the emotional loyalty. Despite this fact, this loyalty level may be affected. It is very possible, that customers may search alternatives when something negative will appear. Also, it is possible that customers can be influenced by competitors (Oliver 1999).

Action loyalty. This loyalty level when customers look for products they want despite of all effort they will need to do. This customer retention is named an action of inertia (Oliver 1999).

Value, satisfaction and loyalty continue to play major roles in customer retention (*Figure* 7). Clearly, value creation is one of the main forces behind customer retention. Adding value for customers should be paramount in the minds of professional service firms; and, they should avoid gimmicks in doing so to build a lasting client base. The creation of client satisfaction and loyalty is impossible without first creating superior value for customers.

Customers with high or true loyalty are characterized by strong attitudinal attachment and high repeat patronage. They almost always patronize a particular company or brand and are least vulnerable to competitive offerings (Baloglu 2002).

5. Levels of Product and Brand Relationship

A typology including the product and the brand in their various levels of recognition, such as single product, product mix, and no presence, is developed and presented below and the relationships emerging from it are tested (Torres-Moraga *et al* 2008).

- 1. Product alone when consumers' evaluation occurs for the first time;
- 2. *Brand alone* when the user has a choice from all the brand range. For example, *Samsung*, those who distinguish this brand purchase television sets, compact disc players, video cameras or numerous other devices only with this brand;
- 3. *Product and brand combination* previous research accented only this combination. However, at this stage there is no significant gap between the product and the brand. For example, choose a Samsung TV, but CD players Phillips.

Table 5. Examples of product and brand relationship from the Lithuanian market

A product paradigm	A brand paradigm	A product-brand paradigm
• Kijev kotlets ¹	• TELE2 (telecommunications) ²	• Švyturio alus (Švyturys beer) ³
 Norwegian herring⁴ 	• BITE (telecommunications) ⁵	 MAXIMA Optima Linija⁶
• Dutch bacon ⁷	 OMNITEL (telecommunications)⁸ 	• A&J (chocolates) ⁹
• Ukrainian borsch ¹⁰	 EFFIGY (upper- and under-wear)¹¹ 	• IKI Gurmans ¹²
• Lithuanian white cheese ¹³	 Magija (a product line of diary products)¹⁴ 	 Rokiškio naminis pienas
Lithuanian white cheese	products) ¹⁴	(Rokiškis home-made milk) ¹⁵

Source: compiled by the authors.

¹ http://commons.wikimedia.org/wiki/File:Chicken_Kiev.jpeg referred on 04/03/2010

² http://www.tele2.lt/ referred on 04/03/2010

³ http://www.svyturys.lt/lt/main/info/production/svyturio referred on 04/03/2010

⁴ http://www.seafoodfromnorway.com/Fishlovers/Seafood+facts/View+article?key=44476 referred on 04/03/2010

⁵ http://www.bite.lt/ referred on 04/03/2010

⁶ http://www.maxima.lt/prekiu-zenklai/optima-linija/ referred on 04/03/2010

⁷ http://media-cdn.tripadvisor.com/media/photo-s/01/01/1a/ce/dutch-babies-with-bacon.jpg referred on 04/03/2010

⁸ http://www.omnitel.lt/ referred on 04/03/2010

http://www.ajsokoladas.lt/index.php?page_id=8 referred on 04/03/2010

¹⁰ http://ukrainianguide.com/wp-content/uploads/2007/10/Ukrainian%20borscht.jpg referred on 04/03/2010

http://www.effigy.lt/ referred on 04/03/2010

¹² http://www.gurmans.by/?content=page&Id=234&lng=en referred on 04/03/2010

¹³ http://jogosmityba.files.wordpress.com/2009/05/panyras1.jpg referred on 04/03/2010

 $[\]frac{^{14}}{\text{http://www.zpienas.lt/lt/produktu-katalogas/magija-pieno-desertai/magija-glaistyti-sureliai/}{\text{produktu-katalogas/magija-pieno-desertai/magija-glaistyti-sureliai/}} \text{ referred on } 04/03/2010$

¹⁵ http://www.rokiskio.com/rp-lt.php?Prekiniai %FEenklai:Naminis referred on 04/03/2010

Customer satisfaction and loyalty can be achieved by either emphasizing the product or the brand. Also, it is possible emphasize both product and brand.

As *Table 5* indicates, Lithuanian products and Lithuanian brands show relationships between brand and product. These examples (*Table 5*) reveal that three different levels (product alone, brand alone, product and brand combination) affect customers' satisfaction and loyalty in Lithuania too. For example, if a customer wants beer he will buy only "Švyturys", if he wants cheese he will choose "Rokiškio naminis pienas" products.

Also there are few products or services for which brand is the most important element for customers' loyalty. Usually services are really similar and services quality also is almost the same and then brand brings value and satisfaction (TELE2 – telecommunications sector, BITE – telecommunications sector, OMNITEL – telecommunications sector). Sometimes the product is the important item (customers do not care about brand).

At the introduction stage of the product, usually the product and the tangible aspects of it are emphasized. Satisfaction and loyalty could be achieved at this stage if there is a fit between the customer need and the product offering. Satisfaction level at this introduction stage, however, is not high. This is because of the absence or scarcity of the psychological benefits included in the product offering. Later at a more mature stage of the product, there are given opportunities for the brand to excel in intangible benefits to the product. This new package (tangible and intangible benefits) can produce higher customer satisfaction, which could generate higher customer loyalty in the long term. Moreover, in a mature stage of product-brand tangible and intangible benefits are foremost without any package (tangible or intangible) dominant over the other (Torres-Moraga *et al* 2008). Also, in this stage of the product the intangible benefits could be emphasized. In addition, product-brand or brand alone on customer satisfaction, however, could be distinctive and original: the brand alone can produce a stronger satisfaction and loyalty relationship than the product-brand combination.

6. Conclusions

- 1. Cognitive loyalty is addressed to fundamental product's characteristics, emotional loyalty to brand, behavior to want to buy product and action loyalty means that a customer is loyal to the company. Customers' retention does not prove customers' loyalty.
- 2. Consumers' satisfaction and loyalty appear much earlier than was thought before. Satisfaction is essentially viewed as the result of loyalty. Consumer satisfaction and consumer loyalty depends on a product type, is it a new and innovative one or a traditional one. Satisfaction is more significant for innovative products than for traditional ones.
- 3. Customers' satisfaction is essential for customers' loyalty. Loyalty and satisfaction have a strong relation. Some authors claim that the relation between loyalty and satisfaction may be replaced, others think differently.
- 4. As Lithuanian examples of product, brand and product-brand paradigms proved, three different levels affect customers' satisfaction and loyalty and this is manisfest in practice. Most Lithuanian producers and retailers are adopting product, brand and product-brand paradigms in their product development, branding, and promotional activities.

5. Satisfaction in the primary stage is possible if the product suits the needs of users. However, scarce intangible benefits or the lack of them means that the satisfaction is not high. But that diminishes the importance of this stage, because consumer loyalty and satisfaction can be increased over time.

References:

Aaker, D.A. 1991. Managing Brand Equity: Capitalizing on the value of Brand Name. New York: the Free Press

Aaker, D.A. 2004. Strategic Market Management. John Wiley.

Anderson, E.W, Sullivan, M.W. 1993. The Antecedents and Consequences of Customer Satisfaction for Firms. *Marketing Science*, 12, 2: 125-143.

Andreassen, T. W. 1994. Satisfaction, loyalty, and reputation as indicators of customer orientation in the public sector. *International Journal of Public Sector Management*, 7: 16-34.

Baloglu, S. (2002) Dimensions of customer loyalty: separating friends from well wishers. *Cornell Hotel & Restaurant Administration Quarterly*, 43 1: 47-59.

Bravo, M., Vasquez-Parraga, A.Z., Zamora, J.(2005. Loyalty in the air: facts and myths related to airline passenger loyalty. *Estudios y Perspectivas en Turismo*, 14, 2: 101-26.

Business Dictionary. (2010. http://www.businessdictionary.com/definition/product.html (referred on 17/01/2010).

Business Dictionary. 2010. http://www.businessdictionary.com/definition/brand.html (referred on 17/01/2010).

Cateora, P.R. 1996. International Marketing. New York: McGraw Hill.

Chernatony, de L., McDonald, M. 2003. *Creating Powerful Brands in Consumer: Service and Industrial Markets*. 3rd edn. Oxford: Elsevier.

Cronin, J.J., Brady, M.K., Hult, G.T. 2000. Assessing the effects of quality, value, and customer satisfaction on consumer behavioral intentions in service environments. *Journal of Retailing*. 76: 193-218.

Dalton, P. 2003. Customer loyalty: value, trust and going the extra mile. ABA Bankers News. 1, 9: 1-4.

Evanschitzky, H., Wunderlich, M. 2006. An Examination of Moderator Effects in the Four-Stage Loyalty Model. *Journal of Service Research*. May, 8, 4: 330-345.

Fitzell, P. 1998. The Explosive Growth of Private Labels in North America. Global Books, New York, NY.

Fornell, C. 1992. A National Customer Satisfaction Barometre: The Swedish Experience. *Journal of Marketing*. 56: 6-21.

Garbarino, E., Johnson, M.S. 1999. The different roles of satisfaction, trust, and commitment in customer relationships. *Journal of marketing*, 63 (2): 70-87.

Giese, J. L. and Cote, J. A. 2000. Defining customer satisfaction. *Academy of Marketing Science Review*. No. 1, pp. 1-59 (online).

Hammond, K., East, R. Ehrenberg, A. 1996. *Buying more and buying longer: Concepts and applications of consumer loyalty*. London Business School, London.

Heskett, J.L; Sasser, E.W; Schlesinger, L.A. 1997. *The Service Profit Chain*, The Free Press. New York: NY.

Hong-Youl H., Chuncheon, Swinder J., Sang-Kyu, P. 2009. Role of satisfaction in an integrative model of brand loyalty: Evidence from China and South Korea. *International Marketing review.* 26, 2: 198-220.

Investorwords.com (2010) http://www.investorwords.com/3874/product.html (referred on 20/01/2010).

Jones T.O. Sasser, W. E. 1995. Why Satisfied Customers Defect. Harvard Business Review. 73, 6: 88-100.

Kapferer, J.N. 1997. Strategic brand management – creating and sustaining brand equity long term. London: Kogan Page.

Keller, L. 1998. Strategic Brand Management: Building, Measuring, and Managing Brand Equity. Prentice-Hall International, Hemel Hempstead.

Kim, W.C., Maulborgne, R. 2006. *Žydr j vanden strategija*. Vilnius. [Blue Ocean Strategy, *in Lithuanian*].

Kotler, P, Armstrong, G., Saunder, J., Wong, V. 2003. *Rinkodaros principai*. Kaunas. [Principles of Marketing, *in Lithuanian*].

Kotler, P., Pfoertsch, W.P. 2006. B2B Brand Management. Springer Berlin, Heidelberg, New York.

Newman, J.W, Werbel, R.A. 1973. Multivariate Analysis of Brand Loyalty for Major Household Appliances. *Journal of Marketing Research*, 10: 404-409.

Oliver, R.L. 1999. Whence consumer loyalty? Journal of Marketing. 63, 4: 33-44.

Pine, B. J., Peppers, D., Rogers, M. 1995. Do you want to keep your customers forever, *Harvard Business Review*, March-April: 103-115.

Reichheld, F. 2003. The One Number You Need to Grow. Harvard Business Review, 81, 12: 46-54.

Reynolds, K., Beatty, S. 1999. Customer benefits and company consequences of customer-salesperson relationships in retailing. *Journal of Retailing*. 75, 1: 11-32.

Schiffman, L., Bendall, D., Watson, J., Kanuk, L.L. 1997. Consumer Behavior. Prentice-Hall. Sydney.

Sivadas, E., Baker-Prewitt, J. 2000. An examination of the relationship between service quality, customer satisfaction, and store loyalty. *International Journal of Retail & Distribution Management*. 28, 2: 73-82.

Taylor, S., Baker, T. 1994. An assessment of the relationship between service quality and customer satisfaction in the formation of consumers' purchase intentions. *Journal of Retailing*, 70, 2: 163-178.

Torres-Moraga, E., Vasquez-Parraga, A.Z., Zamora-Gonza'lez, J. 2008. Customer satisfaction and loyalty: start with the product, culminate with the brand. *Journal of Consumer Marketing*, 25, 5: 302–313.

Trasorras, R., Weinstein, A., Abratt, R. 2009. Value, satisfaction, loyalty and retention in professional services. *Marketing Intelligence & Planning*, 27, 5: 615-632.

Vasquez-Parraga, A.Z., Alonso, S. 2000. Antecedents of customer loyalty for strategic intent, In *Marketing Theory and Applications*, Workman, J.P. and Perreault, W.D. (Eds), American Marketing Association, Chicago, IL, p. 82.

Vijeikis, J., Vijeikien, B. 2003. *Tarptautinis marketingas*, Vilnius. [International Marketing, *in Lithuanian*]. Zamora, J., Vasquez-Parraga, A.Z., Morales, F., Cisternas, C. 2004. Formation process of guest loyalty: theory and empirical test. *Estudios y Perspectivas en Turismo*, 13, 3-4: 197-221.

Product and brand websites:

http://commons.wikimedia.org/wiki/File:Chicken Kiev.jpeg referred on 04/03/2010

http://www.tele2.lt/ referred on 04/03/2010

http://www.svyturys.lt/lt/main/info/production/svyturio referred on 04/03/2010

 $\frac{http://www.seafoodfromnorway.com/Fishlovers/Seafood+facts/View+article?key=44476}{04/03/2010} \ referred \ on \ 04/03/2010$

http://www.bite.lt/ referred on 04/03/2010

http://www.maxima.lt/prekiu-zenklai/optima-linija/ referred on 04/03/2010

 $\frac{\text{http://media-cdn.tripadvisor.com/media/photo-s/01/01/1a/ce/dutch-babies-with-bacon.jpg} \text{ referred on } 04/03/2010}$

http://www.omnitel.lt/ referred on 04/03/2010

http://www.ajsokoladas.lt/index.php?page_id=8 referred on 04/03/2010

http://ukrainianguide.com/wp-content/uploads/2007/10/Ukrainian%20borscht.jpg referred on 04/03/2010

http://www.effigy.lt/ referred on 04/03/2010

http://www.gurmans.by/?content=page&Id=234&lng=en referred on 04/03/2010

http://jogosmityba.files.wordpress.com/2009/05/panyras1.jpg referred on 04/03/2010

http://www.zpienas.lt/lt/produktu-katalogas/magija-pieno-desertai/magija-glaistyti-sureliai/ referred on 04/03/2010

 $\underline{http://www.rokiskio.com/rp-lt.php?Prekiniai_\%FEenklai:Naminis}\ referred\ on\ 04/03/2010$